

Note: This datasheet may be out of date

Please download the latest datasheet of NFA18SL307V1A45# from the official website of Murata Manufacturing Co., Ltd.

https://www.murata.com/en-global/products/productdetail?partno=NFA18SL307V1A45%23

# NFA18SL307V1A45#

"#" indicates a package specification code.





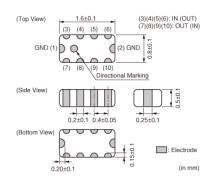


< List of part numbers with package codes > NFA18SL307V1A45B NFA18SL307V1A45L



### Appearance & Shape







### **Applications**

Other Usage

For general



### Packaging Information

Packaging	Specifications	Minimum Order Quantity
В	Bulk(Bag)	1000
L	180mm Embossed Tape	4000



### **Features**

#### Features

- NFA18SL series is LC combined EMI filter whose feature is compact size, steep and deep insertion loss curve.
- 2. [Cutoff frequency 300Mz, 400MHz, 480MHz type]
  Good nise suppression effect at frequency range over
  800MHz, which are important to improve sensitivity
  of mobile phones. This feature enables effective noise
  suppression at LCD lines or camera module lines.
  [Cutoff frequency 50Mz, 130MHz, 180MHz, 200MHz type]
  This type also have good performance at UHF band
  in addition to products mentioned above.
  This feature is suitable to improve sensitivity

This feature is suitable to improve sensitivity of digital TVs.

[Cutoff frequency 220MHz type]

This type is improved the performance at frequency range from 800MHz to 3GHz in addition to products mentioned above.

[Cutoff frequency 350MHz type]

Reduced capacitance to 4pF typ. This enables low impact to signal waveform and high noise suppression performance.

- Various cutoff frequency has made to control rise time and fall time of waveform.
- 4. 4 circuits are installed in compact shape of 1.6x0.8mm. Greatly reduces footprint.

#### Application

Noise suppression in LCD lines, camera module lines.

1 of 3

#### Attention

1. This datasheet is downloaded from the website of Murata Manufacturing Co., Ltd. Therefore, it's specifications are subject to change or our products in it may be discontinued without advance notice. Please check with our sales representatives or product engineers before ordering.

2. This datasheet has only typical specifications because there is no space for detailed specifications.

Therefore, please review our product specifications or consult the approval sheet for product specifications before ordering



URL: https://www.murata.com/

Last updated : 2018/06/08



Note: This datasheet may be out of date

 $\underline{ Please \ download \ the \ latest \ data sheet \ of \ NFA18SL307V1A45\# \ from \ the \ official \ website \ of \ Murata \ Manufacturing } }$  $\underline{Co., Ltd.} \\ https://www.murata.com/en-global/products/productdetail?partno=NFA18SL307V1A45\%23$ 

Insertion Loss

# NFA18SL307V1A45#

"#" indicates a package specification code.



Shape	SMD
Size Code (in mm)	1608
Size Code (in inch)	0603
Length	1.6mm
Length Tolerance	±0.1mm
Width	0.8mm
Width Tolerance	±0.1mm
Thickness	0.5mm
Thickness Tolerance	±0.1mm
Rated Current	100mA
Operating Temperature Range	-55℃ to 125℃
Mass(typ.)	0.004g
Number of Circuit	4
Rated Voltage	10Vdc
Withstanding Voltage	30Vdc
Insulation Resistance(min.)	1000ΜΩ
Nominal Cut-off Frequency	300MHz

	6dB max.(at Cut-off Frequency)
3	20dB min.(at 800MHz)
	20dB min.(at 900MHz)

2 of 3

#### Attention

Therefore, please review our product specifications or consult the approval sheet for product specifications before ordering



URL: https://www.murata.com/

Last updated :2018/06/08

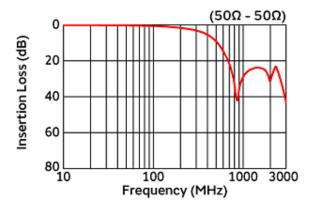
<sup>1.</sup> This datasheet is downloaded from the website of Murata Manufacturing Co., Ltd. Therefore, it's specifications are subject to change or our products in it may be discontinued without advance notice. Please check with our sales representatives or product engineers before ordering. 2.This datasheet has only typical specifications because there is no space for detailed specifications.

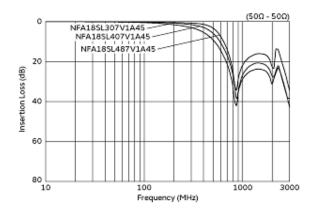
https://www.murata.com/en-global/products/productdetail?partno=NFA18SL307V1A45%23

### NFA18SL307V1A45#

"#" indicates a package specification code.

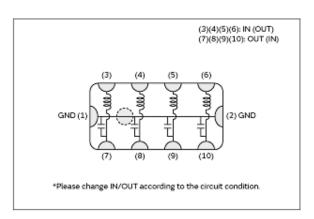






Insertion Loss Characteristics

Insertion Loss Characteristics (Main Items)



**Equivalent Circuit** 

3 of 3

#### Attention

1. This datasheet is downloaded from the website of Murata Manufacturing Co., Ltd. Therefore, it's specifications are subject to change or our products in it may be discontinued without advance notice. Please check with our sales representatives or product engineers before ordering.

2. This datasheet has only typical specifications because there is no space for detailed specifications.

Therefore, please review our product specifications or consult the approval sheet for product specifications before ordering



URL: https://www.murata.com/